

Make Your House a Home for a Lifetime by making it more...







Livable



Stylish



A Certified Aging-in-Place Specialist can make your home...








Beautiful



Education

CAPS Professional
A Certified Aging-in-Place Specialist (CAPS) can...

- Help you identify solutions to your particular needs.
- Recommend innovative, stylish ways to improve your home.
- Install modifications or assistive devices.
- Enhance your home through remodeling or new construction.



CAPS Designation The CAPS designation is...

- A reliable way to identify professionals who can improve your home through renovation or new construction.
- Developed and administered by the National Association of Home Builders.
- Developed in partnership with AARP.



What's Right for You?

Temporary Adaptations

- Welcoming an aging parent or relative.
- Easing the effects of an injury.

Aging-in-Place

- Planning a livable home.
- Investing in your future.

Ease of Access

- Making your home more visitable.
- Creating a barrier-free home.









Adaptability

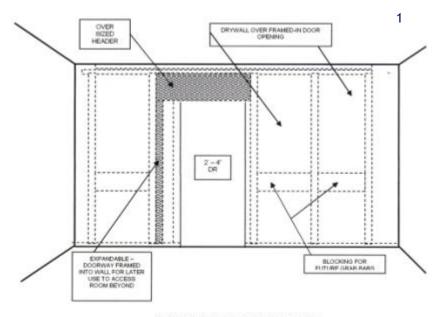
Plan ahead to adapt your home as needs change.

- Make adjustments over time.
- Build a doorframe that can be widened when needed.
- Allow for temporary or reversible accommodations.
- Install a grab bar or other adaptive equipment that can be removed when desired.
- Create flexible living spaces whose function can change in the future.
- Add a bathroom to the first floor. Turn the office Education into a bedroom in a few years.



Plan for Adaptation

Adaptable design takes into consideration potential future projects.



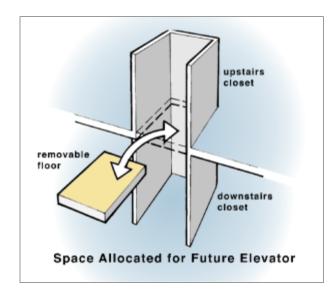
ADAPTABLE DESIGN/CONSTRUCTION

Schematic of hidden framing members – Mike Weiss © 2007

Legend:

ORIGINAL DOOR SIZE 3' – 0" (Expand doorway to 36" by removing left hand side of door jamb to original framing without requiring repair to drywall.

Outline of framing members behind drywall.



Stacked closets for future elevator.



Education

Plan for Adaptation Continued

Reinforced wall supports allow for a grab bar, fold-down seat, or other accommodation to be installed when needed.








Aging-in-Place

Make your home livable long into the future.

- Stay in the home and community you love.
- Invest in the comfort and functionality of your home.
- Improve your home to meet your changing needs.





Aging-in-Place
"Boomers especially say their homes fit them—for today."*

Boomers acknowledge the benefits of many features that allow them to stay in their home in later years, including:

- Main floor bedroom
- Non-slip floors
- Easy-to-reach switches and outlets
- Lever handles*



Aging-in-Place Continued

Yet, less than a third have thought seriously about the needs they will experience in their home and community in retirement and later years.*



Accessible Design

1



Eliminates barriers.

3



Provides an accessible bath on the first floor.



Allows more room for mobility.



Accessible Design

Many homes have unnecessary barriers and obstacles that can make life more difficult.

- Level walkways and wide doors make it easier to move furniture, push strollers, or get around with limited mobility.
- Having an accessible bathroom on the first floor makes good sense, whether you're accommodating visitors or anticipating a change in living needs.







Universal Design

Universal Design is the design of products and environments to be usable by all people, to the greatest extent possible, without the need for adaptation or specialized design.



Universal Design



For You



For Loved Ones




For Now



For the Future



Fewer Barriers



Zero-Step Entry





Smooth Transitions



Curbless Showers

Everything Within Reach



Lowered Switches



Raised Outlets



Everything Within Reach

Continued

Easy-Access Appliances



Front-Loading Washer



Reachable Storage



Innovative Solutions



Flexible Faucets or Showers



Lever Handles




Education

Innovative Solutions

Continued

Timer Switches



Lighted Toggle **Switches**



Sensor **Switches**



2

Open Space



Room to Maneuver



2

Knee Space Under Shelves and Counters





Exterior

Porch Cover

Sufficient Light



Lever Door Handle

Sloped Walkway

of Home Builders



Zero-Step Entry

Kitchen

Crank Windows



Counter-Height Shelving

Easy Maneuvering





Multiple Level Counters

Towel Bar and Hand

Rail

Bedroom

Ample Lighting

Toggle Switch with Dimmer

Easy-to-Reach Outlets



Space to Maneuver

Smooth Flooring



Bathroom

Adjustable Mirror

Sufficient Knee Space



Lever Handles

Higher Toilet

Slip Resistant Floor

Protected Drain Pipes




Education



Ask Yourself These Questions

- What changes do I want in place today? What changes will I want in the future?
- Am I remodeling existing space or adding new construction?
- What is my budget for this project?

Who will benefit?



Take the Next Step

- Hire a knowledgeable CAPS professional to help you evaluate your home and anticipate future needs.
- Choose someone with the training and expertise to find a solution that fits your life, your budget, and your style.



Take the Next Step

- Make a list of improvements you would like to see in your home.
- Schedule a time to walk through your home.
- Hear what satisfied customers are saying.
- Visit nahb.org/CAPS

Make Your House a Home for a Lifetime

Testimonials

Edit This Slide

- Use this space for testimonials, referrals, projects, photos and other information about your business that you would like to share with potential clients.
- Visit nahb.org/demandmarketing for resources and testimonials to include in the PPT and your personalized brochure.



Take the Next Step


Find a professional you can consult confidentially about your aging-in-place needs.

nahb.org/CAPSdirectory









Add your picture



Contact Us

Your Logo Here Company

Address

Phone

Email



Make Your House a Home for a Lifetime

Visit nahb.org/CAPS for more information.

NOTE: The award of any NAHB designation does not represent and should not be construed as a guarantee or certification of the quality or fitness of the designation-holder's work product. NAHB's conferral of a designation represents only NAHB's recognition that the individual designation-holder has completed the stipulated requirements of the respective designation program.

National Association of Home Builders

1201 15th Street, NW | Washington, DC 20005 | 800 368 5242

